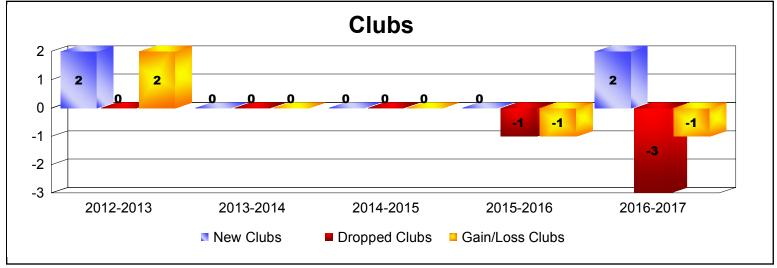
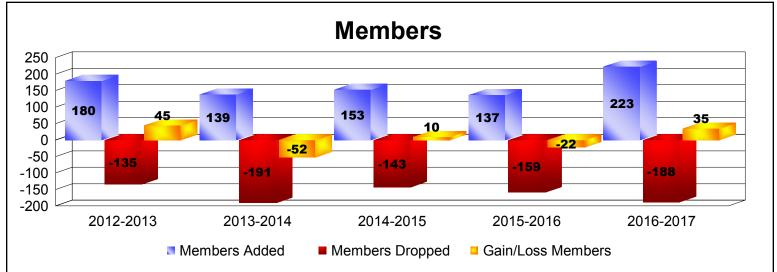
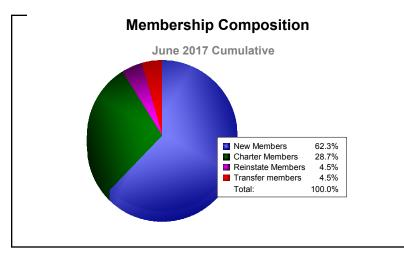
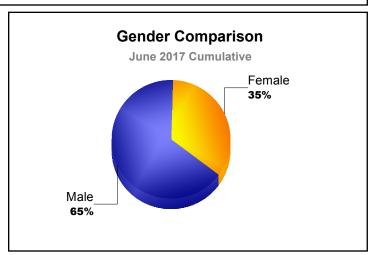
District 29 I As of June 2017 Cumulative

| Year | New Clubs | Dropped Clubs | Gain/ Loss Clubs | New Members | Charter Members | Reinstate Members | Transfer Members | Total Member Added | Total Members Dropped | Gain/ Loss Members |
|-----------|--------------|------------------|------------------------|----------------|--------------------|----------------------|---------------------|--------------------------|-----------------------------|--------------------------|
| 2012-2013 | 2 | 0 | 2 | 123 | 46 | 7 | 4 | 180 | -135 | 45 |
| 2013-2014 | 0 | 0 | 0 | 113 | 10 | 7 | 9 | 139 | -191 | -52 |
| 2014-2015 | 0 | 0 | 0 | 140 | 0 | 8 | 5 | 153 | -143 | 10 |
| 2015-2016 | 0 | -1 | -1 | 128 | 1 | 4 | 4 | 137 | -159 | -22 |
| 2016-2017 | 2 | -3 | -1 | 139 | 64 | 10 | 10 | 223 | -188 | 35 |
| Average | 1 | -1 | 0 | 129 | 24 | 7 | 6 | 166 | -163 | 3 |









MBR0065 Page 1 of 1 7/21/2017 12:51:41PM